

### Non Confidential Introduction to ThermoVax®

Proprietary Thermo-Stabilization Platform for Vaccines Outside the Cold Chain

### ThermoVax® Technology

A proprietary vaccine formulation platform imparting enhanced thermostability

- Stability at high temperatures (>40°C)
  - Extremely labile subunit <u>stable</u> for at least 1 year at 40°C
  - Demonstrated stability for at least 16 weeks at 70°C
- Delivers long-term stabilization of labile antigen-adjuvant combinations
- Primary proof of concept work with aluminum adjuvanted vaccines
- Maintains native structure
- Applicable to many types of commercial vaccines
  - Polysaccharide conjugates, VLPs, recombinant subunit proteins and peptides
  - Complex vaccines utilizing "secondary adjuvants"
  - Combination as well as multivalent vaccines



### Avoiding the Cold Chain: The Need for Thermostable Vaccines

- Total vaccine market exceeded \$21B in 2010<sup>1</sup>
- \$20.6B or 98% of all vaccines require shipment through cold chain<sup>2</sup>
- Maintaining cold chain increases the cost of vaccination by 14–20%<sup>3</sup>
  - Establishing & maintaining cold chain requires significant investment (>\$200M/yr)
  - Major logistic & capacity constraint from manufacturer to physician/pharmacy
- Potency loss & spoilage due to breaks in the cold chain can be substantial
  - Leads to ineffective protection and safety concerns
  - 50% losses in emerging nations GAVI
  - 10% losses in established markets Australian MoH
  - 75-100% of vaccines experience "temp excursions" during shipment<sup>4</sup>
- Recent DHHS report entitled "Vaccines for Children Program: Vulnerabilities in Vaccine Management," demonstrates the need for thermostable vaccines
  - Undetected cold chain variations put recipients at risk of exposure to impotent vaccines<sup>5</sup>
- Thermostable vaccines represent a major commercial & public health opportunity in both emerging and established markets
- 1) Vaccines Market Report, Kalorama, 2010
- 2) Biopharma Cold Chain Sourcebook 2010
- 3) WHO Estimate
- 4) Mattias et al, Vaccine (2007)
- 5) DHHS Report 2012

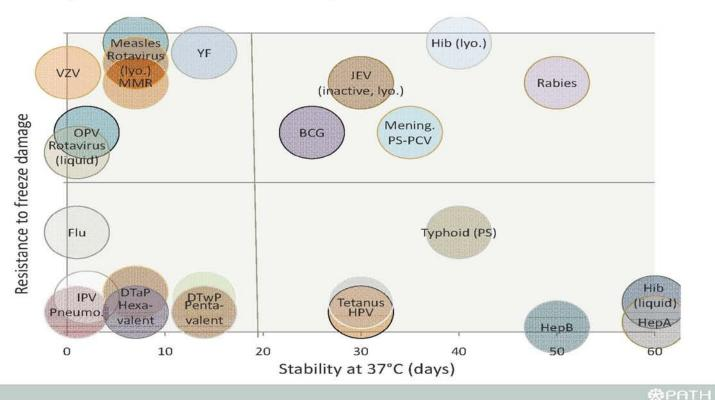


### **Thermostable Vaccines: Value Proposition**

- Value Proposition Established Markets
  - Drive Market Share with a differentiated product
  - Thermostable vaccines preferred by Physician offices and pharmacies
    - Decreased need for refrigerator/freezer space and monitoring
    - Less waste/returns from questionable vaccine
  - Decreased logistics costs eliminate cold chain logistics
  - Potential to extend IP position
  - Potential opportunity for biosimilars to differentiate
- Value Proposition Emerging Markets
  - Improved Access Number 1 challenge facing public health authorities
    - Eliminate cold chain logistics
  - Improved outcomes maximize impact in public health
    - Less risk of inactivated vaccine
  - Potential to formulate multivalent and/or combination vaccines
  - Decreased public health spend lower logistic costs



### **Temperature Sensitivity of Marketed Vaccines**



**Temperature Sensitivity of Vaccines** 

Source: PATH



### Vaccines Outside the Cold Chain

- All of the components of a vaccine are subjected to some form of degrading force (water, heat, light)
  - Complex protein or protein-carbohydrate antigens are susceptible to inactivation
  - Adjuvants and vehicles are also vulnerable
- Special need for long-term stability exceeding labeling for most vaccines impedes implementation of EPI vaccination programs for a spectrum of vaccine products



# **Vaccine Instability**

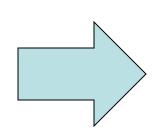
Principal pathways of recombinant subunit protein vaccine instability occurring in water

Chemical

- Oxidation (methionine)
- Deamidation (asn/gln)
- Disulfide exchange (inter- or intra-chain)
- Hydrolysis/peptide fragmentation

### Physical

- Dimerization/multimerization
- Aggregation
- Conformational changes
  - Molten globule
  - Incompletely disordered
  - Random coil



Loss of native structure Loss of effectiveness/potency Incorrect or altered antigen processing Loss of linear determinants Loss of conformational determinants Decreased binding and dissociation of antigen and adjuvant Heightened thermal instability

# **Proof of Concept Studies**

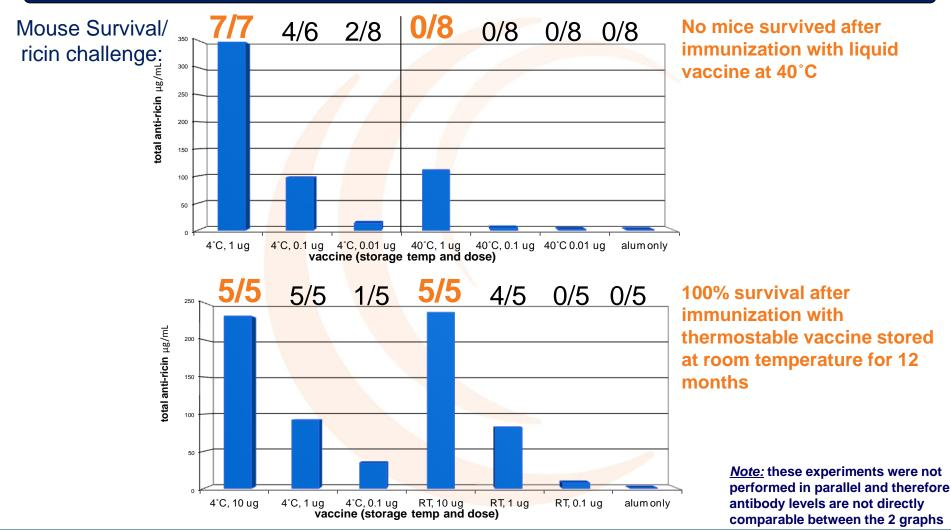
### ThermoVax® applied to the following vaccines:

- Ricin vaccine (RiVax<sup>™</sup>)
  - Based on ricin A-chain protein antigen containing 2 point mutations to minimize toxicity
  - Liquid vaccine extremely labile at room temperature
  - Uses an aluminum adjuvant
- Anthrax vaccine
  - Based on Domininant Negative Inhibitor (DNI) of recombinant protective antigen (rPA)
  - Can incorporates both an aluminum adjuvant and a secondary adjuvant (TLR-4 agonist)
  - Liquid vaccine loses efficacy quickly under ambient conditions
- Human papillomavirus (HPV) vaccine
  - Marketed as a VLP vaccine (Cervarix<sup>®</sup>, Gardasil<sup>®</sup>) converted to a subunit vaccine with enhanced thermostability



# **RiVax™ Animal Immunogenicity**

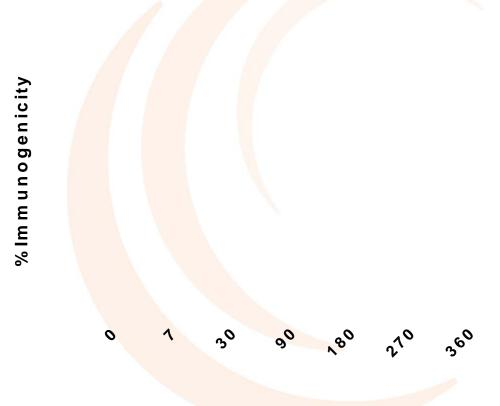
Liquid adsorbed RiVax<sup>TM</sup> loses potency at 40°C while Thermostable RiVax<sup>TM</sup> retains efficacy





### ThermoVax<sup>®</sup> Proof of Concept - RiVax<sup>™</sup>

Vaccine effective at inducing antibodies in mice after storage for 1 year at 40°C when stabilized with ThermoVax®






### Thermostable RiVax<sup>™</sup> Provides 100% Protection

Vaccination protects against lethal ricin challenge in NHPs

Neutralizing Antibodies Elicited after 2 Vaccinations

Vaccinated Animals are Protected from a Lethal Aerosol Challenge



#### Vaccination and Aerosol Challenge

Reciprocal Serum Dilution

- Vaccinated animals were administered RiVax-TR (thermostabilized ricin vaccine) on Days 0, 30 and 60. Neutralizing antibodies were determined on Study Day 15 (2 weeks after initial vaccination), 30 (prior to vaccination), 45 (15 days after second vaccination), 60 (prior to third vaccination), 75 (15 days after third vaccination), and 110 (prior to challenge). Control animals received matched injections (sham-vaccinated).
- On Day 110, each animal was challenged with 3-5xLD50 of aerosolized ricin. Control animals died within 40 hours.



### **Thermostable Anthrax Vaccine - Immunogenicity**

Lyophilization prevents loss of neutralizing antibodies Demonstrated compatibility with secondary adjuvant (GLA)

S die Antibo A n im a ls σ of utralizin Number Φ Ζ w ith

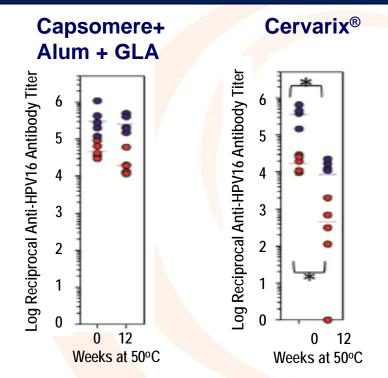
OLIGENIX

Lyophilization Increases stability Introduction of GLA increases responses



### **Application to a Commercial Indication**

Conversion to a subunit vaccine **maintains immunogenicity**, **increases thermostability** (no cold chain required) and **simplifies manufacturing** 



#### Vaccination and Aerosol Challenge

HPV Capsomere and Cervarix<sup>®</sup> were stored at 50°C for 12 weeks. Immunogenicity was tested before after storage. On Days 0 and 21, Female Balb/c mice were administered HPV16L1 ("capsomere"; 5 μg) or Cervavix<sup>®</sup> (4 μg) intramuscularly. Antibody responses were determined after 1 dose on Day 21 (red circles) and after 2 doses on Day 36 (blue circles).

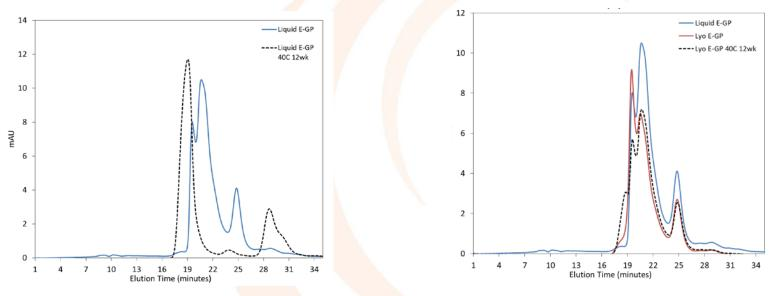


### **Stabilizes Ebola GP Protein**

Increases the Physical Stability of the Ebola GP Protein Antigen

#### Liquid Formulation: Aggregation over Time

#### Lyophilized Formulation: Unchanged over Time



#### Protein Structure Studies

- Ebola GP protein has a pronounced tendency to aggregate. Monomeric and high and low molecular weight protein species were monitored using size-exclusion HPLC and a TSKgel G3000SW<sub>xL</sub> column
- Liquid EBOV GP formulations incubated for 12 weeks at 40°C had loss of monomer and increased levels of high and low molecular weight species.
- Lyophilized EBOV GP formulations incubated for 12 weeks at 40°C were relatively unchanged.



# Soligenix is actively seeking partnership opportunities for its ThermoVax® Platform

- Research Collaboration
  - Feasibility Study with an option to License
  - Utilizing innovator's antigen/vaccine, Soligenix will formulate and validate thermostable properties
- ThermoVax® available for License



### **ThermoVax® References**

### Recent Posters

- Chisholm, C.F., Kang, T.K., Lehrer, A., Donini, O, Randolph, T.W. Thermostable Lyophilized Ebola Vaccine Formulations. Poster presentation at the 2016 Workshop on Protein Aggregation and Immunogenicity. August 2-4, 2016. <u>http://www.soligenix.com/wp-content/uploads/posterebola\_vaccine\_2016-chisholm.pdf</u>
- Leffel, E., Roy, C.J., Brey, R.N., Donini, O. Thermostable Subunit Vaccine Results in Protective Immunity in Rhesus Macaques in an Inhalational Ricin Model. Poster Presentation at 2015 ASM Biodefense and Emerging Diseases Research Meeting. February 9-11, 2015. <a href="http://soligenix.stage.pingsite.com/pdfs/soligenix\_rivax\_asm\_biodef.pdf">http://soligenix.stage.pingsite.com/pdfs/soligenix\_rivax\_asm\_biodef.pdf</a>

### Recent Papers:

- Hassett, K.J., Meinerz N.M., Semmelmann F., Cousins M.C., Garcea, R.L, Randolph, T.W. 2015.
  Development of a highly thermostable, adjuvanted human papillomavirus vaccine. Eur. J. Pharm.
  Biopharm. <u>http://dx.doi.org/10.1016/j.ejpb.2015.05.009</u>
- Roy, C.J., Brey, R.N., Mantis, N.J., Mapes K., Pop, I.V., Pop, L.M., Ruback, S., Zilleen, S.Z., Doyle-Meyers, L., Vinet-Oliphant, H.S., Didier, P.J., Vitetta, E.S. 2015. Thermostable ricin vaccine protests rhesus macaques against aerosolized ricin: Epitope-specific neutralizing antibodies correlate with protection. PNAS 112(12): 3782-87.

http://www.pnas.org/content/112/12/3782.full.pdf

- Vance, D.J., Rong, Y., Brey, R.N., Mantis, N.J. 2015. Combination of two candidate subunit vaccine antigens elicits protective immunity to ricin and anthrax toxin in mice. Vaccine 33(3): 417-21.
- Hassett K.J., Vance D.J., Jain, N.K., Sahni, N., Rabia, L.A., Cousins, M.C., Joshi, S. Volkin, D.B., Middaugh, C.R., Mantis, N.J., Carpenter, J.F., Randolph, T.W., 2015. Glassy-state stabilitization of a dominant negative inhibitor anthrax vaccine containing aluminum hydroxide and glycopyranoside lipid adjuvants. J. Pharm. Sci 104(2): 627-39.







For additional information on partnering with Soligenix, please contact us at your convenience:

Christopher J Schaber, PhD President & CEO Soligenix, Inc. Ph: 609 538 8200